

Arcata Fish & Wildlife Office Fisheries Program

Trinity River Mainstem Redd Survey Update September 28, 2018

The Arcata Fish and Wildlife Office along with the California Department of Fish and Wildlife, Yurok Tribal Fisheries Program, Hoopa Valley Tribal Fisheries Department, and Shasta–Trinity National Forest survey the mainstem Trinity River to recover salmonid carcasses and count and map Chinook Salmon (*Oncorhynchus tshawytscha*) redds. The distribution of Chinook Salmon spawning is expected to change in response to rehabilitation efforts of the <u>Trinity River Restoration Program</u> and to the relative run size of natural- vs. <u>Trinity River Hatchery</u>-origin fish. Spawning surveys are attempted weekly between Lewiston Dam and the North Fork Trinity River (Reaches 1–7) and every other week on the survey reaches downstream of the North Fork Trinity River (Figure 1, Table 1).

This update provides preliminary data on this season's redd observations as of September 28 (Table 1). Figure 2 compares preliminary 2018 cumulative redd counts in Reaches 1–10 with the previous 16 years (2002–2017). Redds constructed by Chinook and Coho salmon are not differentiated until the end of the season when they are apportioned by species (Chinook or Coho salmon) and origin (hatchery or natural) using carcass data.

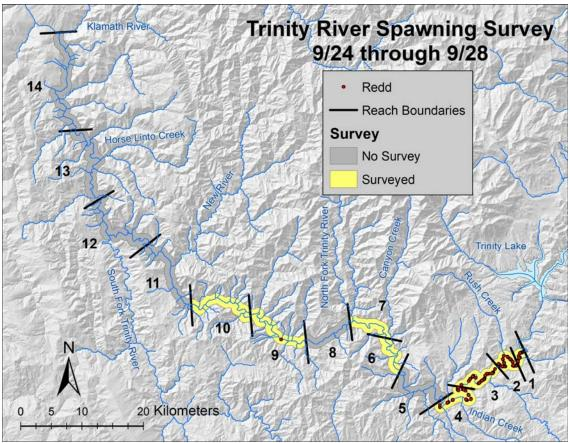


Figure 1. Mainstem Trinity River salmon spawn survey area for this week's update.

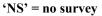




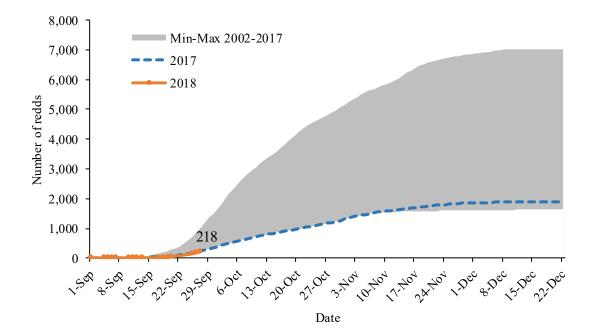
									-						
Week	Reach														
start	01	02	03	04	05	06	07	08	09	10	11	12	13	14	Tota
08/27	0														0
09/03	0	0	0	0	0	0	0								0
09/10	0	0	0	1	1	0	0		0	0					2
09/17	3	9	6	7	4	0	0								29
09/24	36	64	52	34	NS	0	0		1	0					187
10/01	-	-	-	-	-	-	-					-	-	-	-
10/08	-	-	-	-	-	-	-		-	-					- 1
10/15	-	-	-	-	-	-	-					-	-	-	-
10/22	-	-	-	-	-	-	-		-	-					- 1
10/29	-	-	-	-	-	-	-					-	-	-	-
11/05	-	-	-	-	-	-	-		-	-					- 1
11/12	-	-	-	-	-	-	-					-	-	-	-
11/19	-	-	-	-	-	-	-		-	-					- 1
11/26	-	-	-	-	-	-	-					-	-	-	-
12/03	-	-	-	-	-	-	-		-	-					- 1
12/10	-	-	-	-	-	-	-					-	-	-	-
12/17	-	-	-	-	-	-	-					-	-	-	-
Total	39	73	58	42	5	0	0		1	0		0	0	0	218

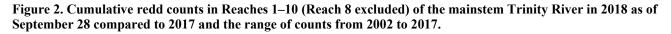
 Table 1. Preliminary count of redds by reach from the fall 2018 mainstem Trinity River redd survey. Reach 8

 (Pigeon Point Run) and Reach 11 (Burnt Ranch Gorge) are not surveyed due to abundant whitewater.



These data are preliminary and subject to revision.





To access the latest version of this report on-line, see <u>http://www.fws.gov/arcata/fisheries/project_updates_new.html</u> and click on 'Trinity River Spawning Surveys Update <date>'



We track the spawning success (i.e., pre-spawn mortality versus partially and fully spawned) of female salmon in the Trinity River during redd surveys. Only 'fresh' carcasses, those that exhibit minimal decay, are used for assessing pre-spawn mortality because carcasses with extensive decay may not retain unspawned eggs. As of September 28, ten fresh female Chinook Salmon carcasses have been inspected, four of which were pre-spawn mortalites.

For more information regarding mainstem Trinity River redd surveys, please contact Steve Gough (707-825-5197; <u>steve_gough@fws.gov</u>).



To access the latest version of this report on-line, see <u>http://www.fws.gov/arcata/fisheries/project_updates_new.html</u> and click on 'Trinity River Spawning Surveys Update <date>'