



Arcata Fish & Wildlife Office Fisheries Program

Trinity River Mainstem Redd Survey Update October 18, 2019

The <u>Arcata Fish and Wildlife Office</u> along with the <u>California Department of Fish and Wildlife</u>, <u>Yurok</u> <u>Tribal Fisheries Program</u>, <u>Hoopa Valley Tribal Fisheries Department</u>, and <u>Shasta–Trinity National</u> <u>Forest</u> survey the mainstem Trinity River to recover salmonid carcasses and count and map Chinook Salmon (<u>Oncorhynchus tshawytscha</u>) redds. The distribution of Chinook Salmon spawning is expected to change in response to rehabilitation efforts of the <u>Trinity River Restoration Program</u> and to the relative run size of natural- vs. <u>Trinity River Hatchery</u>-origin fish. Spawning surveys are attempted weekly between <u>Lewiston Dam</u> and the North Fork Trinity River (Reaches 1–7) and every other week on the survey reaches downstream of the North Fork Trinity River (Figure 1, Table 1).

This update provides preliminary data on this season's redd observations as of October 18 (Table 1). Figure 2 compares preliminary 2019 cumulative redd counts in Reaches 1–10 with the previous 17 years (2002–2018). Redds constructed by Chinook and Coho salmon are not differentiated until the end of the season when they are apportioned by species (Chinook or Coho salmon) and origin (hatchery or natural) using carcass data.

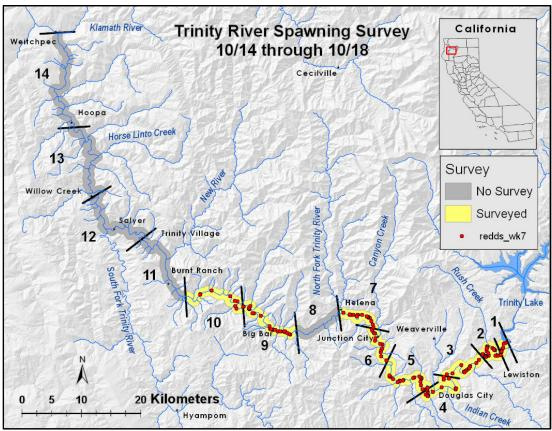


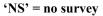
Figure 1. Mainstem Trinity River salmon spawn survey area with redds observed this week.



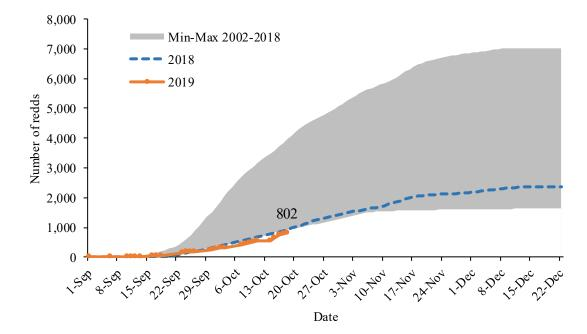


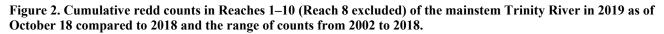
Week		Reach													
start	01	02	03	04	05	06	07	08	09	10	11	12	13	14	Total
08/26	0														0
09/02	0	0	NS	NS	NS	NS	NS								0
09/09	5	0	1	4	0	0	0								10
09/16	24	20	3	0	3	0	0		0	0					50
09/23	70	25	9	7	6	0	0					0	NS	NS	117
09/30	30	51	8	9	30	0	11		1	2					142
10/07	67	36	28	22	41	10	14					3	0	0	221
10/14	16	48	21	16	31	20	37		54	19					262
10/21	-	-	-	-	-	-	-					-	-	-	-
10/28	-	-	-	-	-	-	-		-	-					-
11/04	-	-	-	-	-	-	-					-	-	-	_
11/11	-	-	-	-	-	-	-		-	-					-
11/18	-	-	-	-	-	-	-					-	-	-	_
11/25	-	-	-	-	-	-	-		-	-					-
12/02	-	-	-	-	-	-	-					-	-	-	-
12/09	-	-	-	-	-	-	-		-	-					- 1
12/16	-		-	-	-	-	-					-	-	-	_
Total	212	180	70	58	111	30	62		55	21		3	0	0	802

Table 1. Preliminary count of redds by reach from the fall 2019 mainstem Trinity River redd survey. Reach 8 (Pigeon Point Run) and Reach 11 (Burnt Ranch Gorge) are not surveyed due to abundant whitewater.



These data are preliminary and subject to revision.





To access the latest version of this report on-line, see <u>http://www.fws.gov/arcata/fisheries/project_updates_new.html</u> and click on 'Trinity River Spawning Surveys Update <date>'



We track the spawning success (i.e., pre-spawn mortality versus partially and fully spawned) of female salmon in the Trinity River during redd surveys. Only 'fresh' carcasses, those that exhibit minimal decay, are used for assessing pre-spawn mortality because carcasses with extensive decay may not retain unspawned eggs. As of October 18, 180 fresh female Chinook Salmon carcasses have been inspected, 8 (4.4%) of which were pre-spawn mortalities.

For more information regarding mainstem Trinity River redd surveys, please contact Steve Gough (707-825-5197; <u>steve_gough@fws.gov</u>).



To access the latest version of this report on-line, see <u>http://www.fws.gov/arcata/fisheries/project_updates_new.html</u> and click on 'Trinity River Spawning Surveys Update <date>'